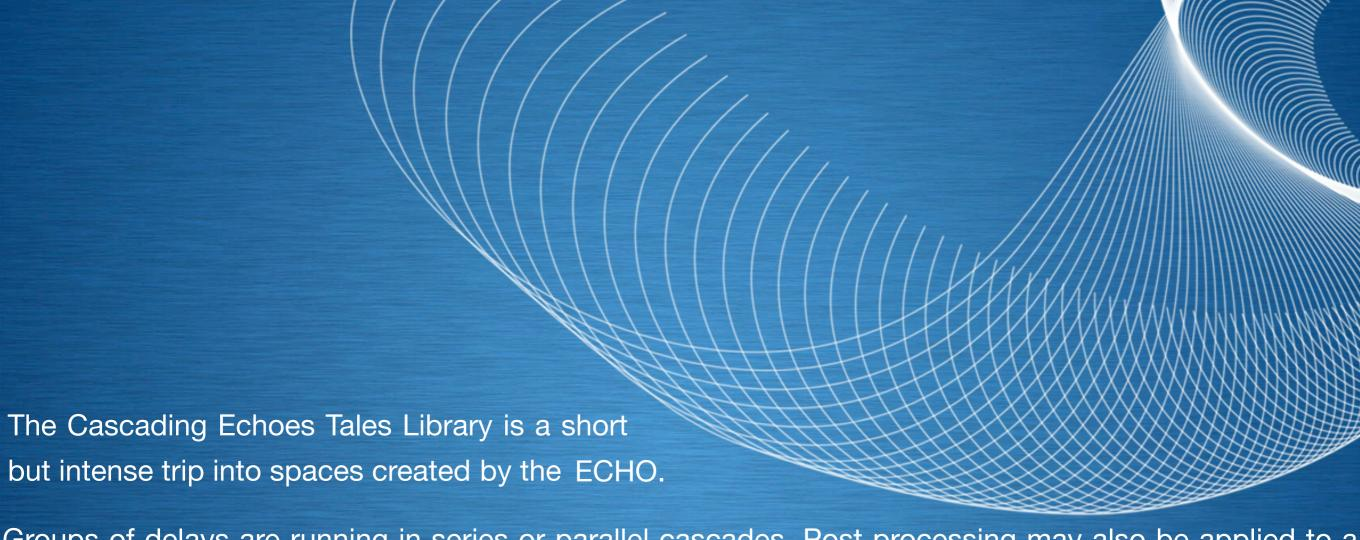


EVENTIDE ECLIPSE HARMONZER®

The Cascading Echoes Tales Library


Italo De Angelis 2019©

FX SOUNDWORKS



Groups of delays are running in series or parallel cascades. Post processing may also be applied to a single set of echoes for dense textural colors. Studio Reel to Reel tape echo is something else you will find here... with its silky hypercombs regular chorusing can't deliver. Math demons inspire Paradiddles and Golden Ratio cascades... polyrhythmic spatial beds. More math cracks the chorus efx for mild and classic 90° or 180° sweep patterns. And a lot more is available in this mini collection.

A studio class processor, running at the proper voltage for +4dBu line levels, processing stereo signals is what you deserve. Your stomptoys simply can't deliver this kind of tone and sound design depth. It's all about accuracy here... not forums fanboys trends. Please run your Eclipse in full wet mode, in parallel routing to your dry signal, thru a line level mixer... for the best results this outstanding piece of hardware is designed for.




A request from the author...

Please do not distribute these presets you have purchased! Show respect for years of professional work and experience in the field. Let me support my family and keep these libraries' prices reasonable for everybody. Show respect for the money you've earned and invested in these soundworks.

Thank you for your purchase and understanding.



Presets Descriptions



The DIG series... inspired by a popular pedal. By applying cascading delays studio techniques, Eclipse takes these sounds to a whole new degree of beauty and detail.

-DIG series/DIG series2/DIG cross

These presets use two sets of two delays in each to create Echoes into Echoes, evolving in a space. DIG cross runs feedback in crossed mode so the results are denser and more complex. Tap Tempo available to get the same efx at any BPM value.

-DIG combs/DIG combs2/DIG bands/DIG bands Space

4 resonant delays or 4 multi-band delays delays fall into 2 modulated delays. A highly colored, resonant or filtered echo field is created... and is post processed by filtered modulated echoes. Echoes and spaces of beauty are possible with these cascading structures... and Tap Tempo adds rhythmic variations to any interesting echoes pattern you may create here.



The Lexicon PCM70 defined multitap delays for glorious sounds... but it's definitely time to take those classics to a new level of coloration and textural possibilities.

-New Circular/Echorus70

The first one is generated in a different way from the original version. Here dual cascading delays are in action, still creating the panoramic echo in 3 points, around you... but modulation and filtering are added, creating a much denser field of echoes, a true space.

Echorus 70 runs within an FDN so the relationship between chorus end delays is more intense as each delay line here adds and takes from each other. If you have or know the PCM 70, these versions won't disappoint you... they'll actually show you new directions for good classic sounds.

You need to move on!




The Korg DL8000R is a marvelous multitap delay like none. Try to find one. These are two presets I wrote for a dedicated library on this great delays factory machine.

-DL8R 8Chorus

8 parallel delay lines create a wonderful chorus. Careful setting of fixed delays and their sweep ranges deliver dramatic combs and notches.

-DL8R EnoHall

Same structure/different story! The same 8 parallel delay lines here are set to create a grainy detuned space, reminescent of the classic late '70s early digital reverberators, used in the great '80s Ambient music recordings. Try anything thru this... doesn't like strong attack transients.




-ContemplEko

6 multiplexed echoes fall into 2 detuners... and you have 2 more echoes and detuners left for your experiments. The "cascade" theme recurs again here. It's just such a facinating and powerful technique. You can get lost in contemplating how your echoes dance, their pitches sweep, diffusion grows and finally detuners add thickening to the whole space. A tweaker's paradise!

-Echolors

Math rules beauty! Cascading delays set to different close intervals, producing discrete echoes evolving in clusters of micro-delayed taps. One looses the "discrete" in favor of a "spatial cloud" after a while... just let it build the soft stuff from the hard one. The same tweaker as above? More heaven!



-Tibbetts Echo

ECM master tape & digital echo guitarist Steve Tibbetts is a genius! You don't know him, do you? Well... time to discover a rare gem. Buy his records. Just do it... you'll thank me later.

Play chordal stuff into this, relaxed and softly... and let the Eventide grow a space that will put a smile on your face, surprised by its width and beauty. Cascading echoes, modulation and filters. What a fucking texture! Try a Strat, clean... then dirty... let the preset suggest you HOW to play. Don't be an idiot!

-Golden Skies


Your cascaded echoes bounce faster and faster, from ace to space! Math is the secret here. Oh yes.



-Golden Ratio2

magic uncorrelated cascading modulated/filtered delays create changing rhythms. If you still live by Tap Tempo delays... well... you need a different definition of time and rhythms, a new life. Don't be afraid of freedom. This is a good example of how chaos creates ordered beauty. A volume pedal works GREAT with all these presets... BTW!

```
( LEVEL ) ( DELAY ) ( FBACK )11-
```



Chorus subtle stereo versions. Just tweaking the modulation phase. Hit TAP once to perfectly sync the off_phase pattern.

-Quadrature

Sine/cosine shapes... or simply a 90° offset in the LFO sweep of a side. Nice sounding silky chorus, never disturbing. Simple but rich. The ear is such an easy device to trick!

-Mirror

One up/One down! 180° offset in the delays sweeps and you get this. Less animated than Quadrature, closer to classic vintage chorus tones. Guitars, electric/synth pianos, bass, synths... use anything thru these choruses and you'll get good sounding modulation effects.




Paradiddles! WTF? Right!

If your drummer has some kind of training... you've heard this word. The fundamental drum rudiments. I couldn't but use that name for these echoes as they remind me of how a drummer plays consecutive hits with the same hand or both hands and develops independence and phrasing.

-Paradiddles2/TTparadiddles1

both start complex and evolve into simpler rhythmic patterns, thanks to interacting cascading echoes, better known as correlated delay times. The first one runs on absolute time settings while the second uses Tap Tempo rhythmic subdivisions you can tap for different BPM values. I love these paradiddles! You can do so much with them...




Reel to Reel Tape Echoes

Studio recordings from the '60s and '70s feature echoes and flanging/chorusing efx created by using the reel to reel tape deck, a much nicer and richer sounding technique than multi-heads tape machines. Digital technology can accurately reproduce those tone, provided the algorithms are designed for it, both in structure and technical aspects I won't discuss here. Mind you, this is NOT an emulation... it's the real thing, created in the same way. Yep! Only you don't need to touch the tape flange as the processor does that for you... in numbers crunching.

-R2R TapeEko

<Taperate> sets the speed of the tape, resulting in longer delay time and filters darkening. This is the great tape echo, rich of combs and phase canceling "artifacts" parallel fixed and varying delays deliver, no matter the used technology. This takes me back to Jimi's Electric Ladyland days, when Eddie Kramer did all his magic in creating those milestone textural sounds. So rich is the Echo!



-R2R TapeChorus


A mild sounding chorus, different from analog BBD or digital delays. Notches are there and play nicely, without being obtrusive or harsh. Liquid I'd say...

-R2R TapeFlange

Same as TapeChorus, with stronger notches content. Reducing <FBACK> will take you closer to those great days.

-R2R Chorus>Eko

This sounds like 4 tape decks in full sync... an impossible task! Basically the above R2R TapeChorus runs thru the R2R TapeEko. It's combs and phases feast for the ears. Plenty of Hot Keys for the tweaker.



Cascading and tape echoes working together here! Echoes dive into a wide and deep space, a reverberant field of clustered taps. Modulation expands and reduces those taps, creating time, pitch and phase differences interesting to the human ear. Great for chordal playing and volume pedal action. This ends the Tape Echo journey... but you are invited to tweak these presets and create your own variations. Hot Keys parameters are VERY sensitive here. A slight change makes a big difference in sound. And don't forget to change those tapes once in a while, to avoid noise and artifacts.





Artists Delays: Michael Thompson


The beautiful stereo detuned, not modulated, pitch auto-corrected delay Michael has been using on his H3000 for ages. Taken to Eclipse with a slightly different technique, still sounding rich though. A popular YouTube video shows this approach! Just play thru it as words aren't enough...

-MT Delays 1

The original sound, based on two delayed detuners... and some more "under the hood"...

-MT Delays 2

This is the Eclipse. It does so much more than the H3000! This version sounds much larger and fatter as 4 overlapping delayed detuners are used. The "under the hood" stuff makes a pretty good show on the display... I like this version better than the original!




-MT Delays 3

This 3rd version uses Multishift rather than detuners. It's a more accurate pitch shifting algorithm. There is a tone difference too, possibly owed to pitch detection delay difference in the structure. Very nice and detailed sounding shifted echoes!

-MT Delays 4

Expanding the theme... this is the Multishift variation above in series with lowpass filters. You can shape the tone and get closer to the H3000 (input) filters for a mild darker sound. Vintage. Filters have variable orders you can choose... 24dB/octave or a steep 48dB/octave. Just WOW!



-Tim Pierce Delays

Tim does this nice stereo echo with the classic Vintage Delays algorithm! I created this algorithm long ago, inspired by the TC2290 filters, which I implemented in a steeper way. Tim loves these echoes in rock ballads as they widen the lead guitar, creating a warm space around it.

You need a good sounding guitar and amp and a stereo recording setup to print epic lead tracks thru this wonderful echo.

If you have enjoyed my soundworks, please contact me and let me know your opinions and suggestions.

> Also... enjoy my "italoop" YouTube channel with plenty of audio examples www.italodeangelis.com

> > **FX SOUNDWORKS**

Good luck in your music life!